## **ELECTROMYOGRAM DIAGNOSIS SYSTEM FOR REHABILITATION** USING SUPPORT VECTOR MACHINE



Gui Zheng Xuan | Mr. Chan Bun Seng



- The project develops an AI-based Electromyogram (EMG) diagnosis system using Support Vector Machine (SVM) to **classify muscle conditions** as healthy or unhealthy.
- EMG data from real patients and an online dataset are used to train and evaluate the system for accurate diagnosis.
- The system aims to support clinicians in diagnosing muscle-related disorders and optimizing rehabilitation treatments.



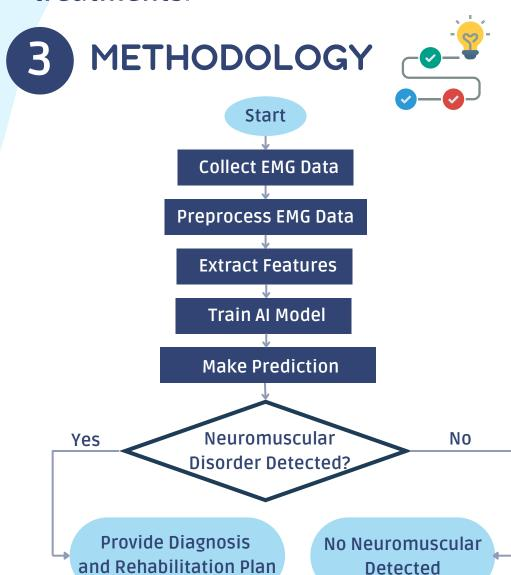


Shortage of specialized workers

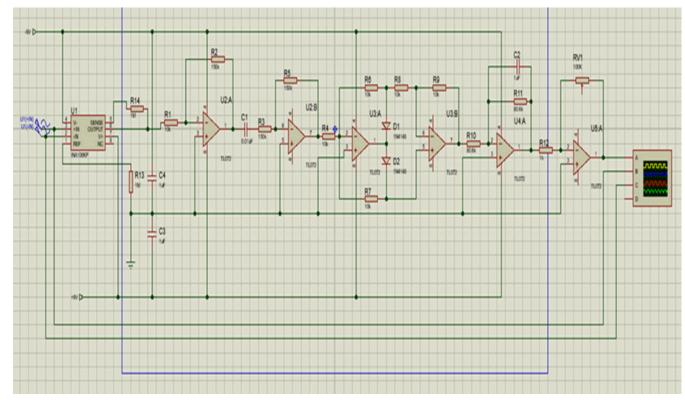




**Delay diagnosis** 







Gain formula,

$$A = \frac{Rsense + Rf}{Rinput}$$

$$A = \frac{100K\Omega + 1M\Omega}{10K\Omega} = 110$$


High pass filter formula,  $f_c = \frac{1}{2\pi RC} = \frac{1}{2\pi (80.6k)(1.0\mu)} = 2Hz$ 

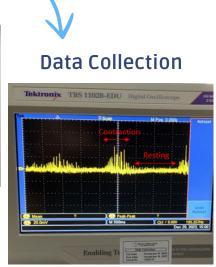
Low pass filter formula,

$$f_c = \frac{1}{2\pi RC} = \frac{1}{2\pi (150k)(0.01\mu)} = 106Hz$$

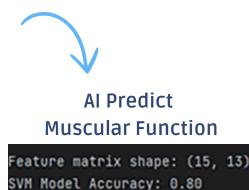
## 5 SYSTEM ARCHITECTURE 123







End



IMPACT TO SOCIETY





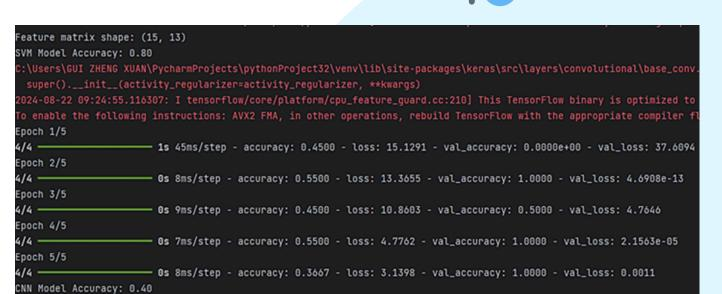


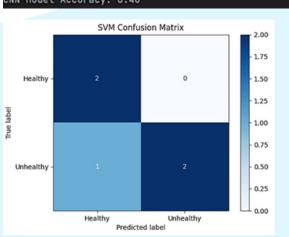


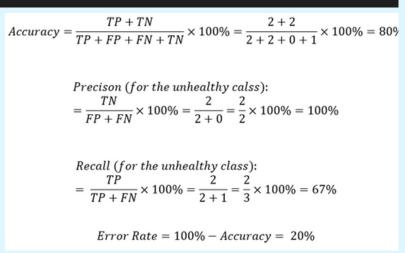




## **RESULT & DISCUSSION**







TP: 2 (Unhealthy classified as Unhealthy) TN: 2 (Healthy classified as Healthy)

FP: 0 (Healthy classified as Unhealthy) FN: 1 (Unhealthy classified as Healthy)